EFFECT OF WATER SUPPLY AND GROWTH REGULATORS ON NITROGEN METABOLISM OF *PISUM SATIVUM*

By

Abd El Rahman, A.A*; H.El Tantawy**; and I. Zeid**

ABSTRACT

The aim of the present investigation is to find out how far the application of growth regulators namely CCC and GA_3 affect the nitrogen metabolism in one of the most important vegetables (<u>Pisum sativum</u>) under shortage of irrigation water.

With decrease in water supply the content of total soluble nitrogen increased considerably. In treated plants with growth regulators, the increase was less pronounced than in the untreated ones.

The protein content showed a considerable reduction with age . In the early stage of development the protein content of the untreated plants was nearly double that of the mature stage. The protein content of plants in all the treatments exhibited remarkable reduction with decrease in water supply. Treatments with growth regulators resulted in slight rise in protein content at the mature stage.

There is appreciable increase in proline content with rise in moisture stress in treated and untreated plants. Treatment with growth regulators particularly CCC resulted in remarkable decrease in proline centent at the different levels of water supply.

* Botany Dept. Fac. of Science, University of Cairo, Egypt.

** Botany Dept. Fac. of Science, Menoufia University, Egypt.

INTRODUCTION

The cultivated area in Egypt depending on Nile water does not exceed about 6% of the total area. Therefore it is of prime importance to study the water economy of cultivated plants. The present investigation deals with the water economy of one of the important leguminous vegetable namely *Pisum sativum* L. Variety Victory Feezer. Since *Pisum sativum* is a leguminous plant therefore it is of considerable importance to study the effect of water supply on nitrogenous compounds. The study also comprises the application of two growth regulators namely *Chlorocholine chloride* (CCC) and gibberellic acid (GA₃) to find out how far the application leads to increase the protein content and the other nitrogenous compounds.

MATERIAL AND METHODS

The soil was obtained from a newly reclaimed desert region in Quiesna, Menoufiya Governorate, Egypt. The pea seeds (*Pisum sativum* L. var Victory Freezer) were obtained form the Agriculture Research Center, Giza, Cairo.

Pea seeds were planted in plastic pots (25 cm diameter) each containing 20 kg soil. The pots were divided into three groups, each group consisted of three sets, and each set consisted of 10 pots. Each of the first three sets was subjected to water supply of 100, 150 and 200 mm rainfall. Each of the second three sets was subjected to the same water regime system and sprayed with 400 ppm cycocel (CCC), while each of the third three sets was subjected to the same water regime system and sprayed with 20 ppm gibberellic acid (GA₃).

The range of rainfall involved (200, 150 and 100 mm) was determined experimentally as the lowest level of rainfall which is efficient for growth of plants and production of seeds and also the highest level of rainfall affect the yield. Irrigation was applied one time each week at week intervals throught the whole life period.

The growth regulators were sprayed three times of 20 days intervals The first spraying was started on two weeks- old seedlings.

After full germination (two weeks after sowing), plants were thinned to three healthy seedlings per pot. The plant samples were collected at two stages of the plant growth, after 50 and 80 days form sowing and rapidly dried in an electric oven at 56 °C to constant weight and then ground to fine powder which was used for analysis of nitrogenous compounds.

Estimation of Nitrogenous Compounds

Total nitrogen contents and the total soluble nitrogen were determined as mentioned by Humphries (1956) and Pirie (1955). protein nitrogen contents were determined as described by Cantarow and Schepartz (1967).

The procedures mentioned by Fawcett and scott (1960) and Chaney & Marbach (1962) had been done for determination of free ammonia. Nitrate nitrogen was determined spectrophotometrically as described by Tracey (1956).

Amino acid nitrogen and peptide nitrogen were estimated according to Russel (1944) and Lowry et al. (1951) respectively.

Free Proline

For proline determination, the selected shoot parts were immediately weighed after harvesting and homogenized in 10 ml of 3% sulphosalicylic acid. The homogenate was filtered, kept in well stoppered, sample taken and transferred to the laboratory as soon as possible in an ice box.

A Known volume of the filtrate was used for the proline estimation following the procedure of Bates et al (1973). The values were expressed as μ mol/g fresh weight.

Nucleic acids

The extraction of nucleic acids was made by a method cited by Marmur (1961) and Mohamed & Capesius (1980). DNA and RNA were quantitatively determined using the method adopted by Dische & Schwartz (1937) and Schneider (1957).

RESULTS AND DISCUSSION

Nitrogenous Components.

a) Ammonia-Nitrogen.

The ammonia- N content showed slight increase with age. It is slightly higher in the late stage (80 dayse) than in the younger vegetative stage (50 days). It exhibited noticeable decrease with increase in moisture stress in the two stages of development. A noticeabl increase is detected on application of GA_3 (Table 1 and Figs. 1&2).

b) Nitrate - Nitrogen.

The Nitrate-exhibited appreciable increase with deficiency in water supply in the two stsges of development and on application of growth regulators (Table 1 and Figs. 1&2). Treatment with growth regulators reulted in slight variations in nirate-N.

c) Amino Acids-Nitrogen.

The content of amion acids - N increased progressively with deficiency in water supply or increase in moisture stress in the two stages of development. Tretment with growth regulators has no significant effect (Table 1 and Figs. 1&2).

d) Peptide-Nitrogen.

Examination of Table 5 and Figs. 1&2 demonstrate irregular and slight variations with deficiency in water supply and treatment with growth regulators.

e) Total soluble Nitrogen.

Detemination of total soluble nitrogen has an important value in osmotic adjustment when plants are subjected to high moisture stress resulting from deficiency in water supply. With decrease in water supply, the content of total soluble nitrogen increased considerably. In treated plants with growth regulators, the increase was less pronounced than in the untreated ones (Table 1 and Figs. 1&2).

f) Protein Content.

The protein content showed a considerable reduction with age. In the early stage of development (50days), the protein content of the untreated plants was nearly double that of the mature stage. The protein content of plants in all the treatments exhibited remarkable

reduction with decrease in water supply. Treatment with growth regulatos resulted in slight increase in protein content at the mature stage (Table 1 and Figs. 1&2).

g) Total- Nitrogen content.

Unlike the protein content, the total nitragen content demonstrated remarkable increase with deficiency in water supply in the different stages of development as well as in the different treatments. Both the protein content and the total-N content decreased considerably with age.

It is obvious form the above discssion that the total soluble nitrogen compounds increased with decrease in water supply. This phenomenon is important in water economy since it has an important role in osmotic adjustment. On the contrary, the protein content exhibited a reverse trend.

The total-N represents the sum of all the nitrogenous compounds soluble and insoluble. Generally, there is tendency towards increase in total-N content with deficiency in water supply in the different treatments. It is much higher in the early stage of developent (50days) than in the late stage (80days). The effect of growth regulators on the total-N content is not regulare in the two stages of development (Table 1 and Figs. 1&2).

The obtained data are in agreement with that obtained by other investigators. Barnett and Naylor (1966) observed a high levels of free amino acids and amides have been associated with drought stress in plants. Slatyer(1969) and Maranville and Paulsen (1972) reported that interruption of protein synthesis and proteolysis generally occur in

8 bars. Furher decrease in leaf water potential did not reduce DNA appreciably more.

DNA content in pea cells of non growing internodes were not altered by GA_3 application, but in growing internodes an increase in DNA followed GA_3 treatment (Mohamed and Bopp, 1980).

Tomi et al. (1983) concluded that gibberellic acid enhances RNA synthesis by increasing RNA polymerase activity in pea seedlings.

REFERENES

- Barnett, N.M.and A.W. Naylor (1966) Amino acid and protein metabolism in Bermuda grass during water stress. Pl. Physiol. 41, 1222-1230.
- Bates, L.S., Waldren, R.p and I.D. Teare (1973). Rapid determination of free proline for water stress stress studies. Plant and Soil, 39, 205- 207.
- Cantarow, A. and Scheparts, B. (1967); Biochemistry, 4th edition. Toppan company limited. Tokyo. Japan, 456.
- Chaney, A.L. and Marbach, E.P (1962). Modified reagents for determination of urea and ammonia. J.Clin Chem., 8, 180-182.
- Dische, Z. and Schwartz, K. (1937) Microchim. Acta, 2,13. Cited in Thinlayer Chromatograhy, by: E. Stahl (ed). 2 nd. Springer Verlag, Berlin.
- Fawcett, J.K. and Scott, J.E. (1960). A rapid and precise method for the determination of urea. J. Clin. Pathol. 13, 156 -159.

- Humphries. E.C. (1956). Modern Methods of plant Analysis Ed. by : Peach, K. and Tracey, M.V.I., 468. Springerverlag, Berline.
- Katoch, K.K; Aggarwal, G.G and Garg, F.C. (1983). Effect of the nitrogen, soil compaction and soil moisture stress on nodulation and yield of soybean, Journal of the Indian Socity of Soil Science, 13, 215-219.
- Konopska, L. and Wiszniewska, B. (1970). Nauki, Matematycznoprzey-rodniezezesyt 23- biologic XIII.
- Kramer, P.J. (1980) Plant and Soil Water Relations. Tata, Mc Grow-Hill INC., New York.
- Lowry, O. H; Rosenbrough J; Fan, A.C. and Randal, R.J. (1951). Protein measurment with folin phenol reagent. J.Biol Chem 193,265-275.
- Maranville, J. w. and Paulsen , G. M. (1972). Alteration of protein composition of corn (*Zea mays L.*) seedlings during moisture stress. Crop Science, 12, 660-663.
- Marmur, J. (1961). A procedure for the isolaion of deoxyribonuclic acid from microorganisms. J.Mol. Biol., 3.208-18.
- May, L.H. and F.L Milthorpe (1962). Drought resistance of crop plants. Field Crop Abst. 15.171-9.
- Mohamed, Y. and Bopp, M. (1980). Distribution of polyploidy in elongating and non-elongating shoot axis of *Pisum* sativum. Zeitschrift für Pflanzen-physiologie, 98(1), 25-23.
- Mohamed, Y.; and Capesium, I. (1980) Wirhung Von Gibberellin

- Saure und Fd Urd auf die Menge Und die Zusammensetzung der DNA Wahrend des Streckungswachstum Von *Pisum sativum* Z. Pflanzen Physiol., 98, 15-23.
- Naguib, M. I (1969). Effect of varius nitrogen sources and /or colchicine on the colorimetry of nirogen components of plant tissue. Bull. Fac Sci. Cairo Univ., 43.1-5.
- Osman, O. R., and Ahmed, F. A. (1983). An. of Agric. Sci., Fac. Agric., Ain Shams Univ. Cairo, Egypt. 28 (2), 465-1097.
- Paech, K. and Tracey, M. V. (1956). Modern Methods of the plant analysis. Springer Verlag Berlin.
- Pirie, N. W. (1955). In Modern Method of Plant Analysis. IV-23. Ed. By: Peach, K. and Tracey, M. V. Springer Verlag, Berlin.
- Rose, I. A. (1955). Effect of moisture stress on the oil and protein components of soybean seeds. Aust. J. Agric. Res. 39, 163-170.
- Russel, J. A. (1944). Colorimetric detection of amino nitrogen. J. Biol. Chem., 56, 467.
- Schneider, W. C. (1957). "Colorimertric Analysis of Sugars". Methods in Enzymology. Eds. Grossmann and Moldave. XII. (Pare A), 557.
- Shady, A. I.; Francis, R. R.; and Negm, A. Y. (1984). Effect of gibberellic acid on the proteins and amino acids content of *Vicia faba* plants. Annals of Agricultural Science, Moshtohor, 20(2), 65-80.

- Slatyer, R. O. (1969). Physiological significance of internal water relations to crop yield. In: Eastin, J. D.; F. A. Haskins;
 C. Y. Sullivan and C. H. M. van Baven (eds.): Physiological aspects of crop yield. PP. 53-88. Amer. Soc. Agron. Crop. Sci. Soc. Amer. Madison.
- Tomi, H.; Sasak, Y.; Kamikubo, T. (1983). Increasee in RNA polymerase activity in pea buds treated with gibberellic acid (GA₃). Plant and Cell physiology, 24(4), 587-592

 Table 1 : Effect of water supply and growth regulators on nitrogenous components of pea shoots (as mg. /g. D. Wt.).

Stage I. (50 days) :

	water	Ammonia-	Nitrate-	Amino	Dantida	Total	Destain	
Growth	supply	N N	Nitale-	Amino acid-	Peptide- N	Total soluble	Protein- N	Total-
regulators	(mm)		14	N	14	N	TA .	N
	200	0.14	1.93	2.47	11.40	17.36	40.27	57.63
0	150	0.05	3.47	22.94	13.37	22.47	38.42	60.89
	100	0.03	3.56	3.76	12.90	26.86	35.08	61.94
	200	0.11	1.90	2.55	13.46	19.43	41.53	60.96
CCC	150	0.07	2.77	2.75	13.18	21.17	40.74	61.91
	100	0.05	3.40	3.32	12.96	25.07	37.12	62.19
	200	0.17	1.90	2.24	12.70	17.94	35.81	53.75
GA ₃	150	0.10	2.31	2.41	12.42	18.43	35.17	53.60
- 3	100	0.06	3.23	3.20	12.52	20.83	34.29	55.12
						•		
tage II. (80	days) :							
	200	0.18	0.85	2.68	11.68	17.59	20.79	38.38
0	150	0.11	1.73	3.01	10.73	20.27	20.78	41.05
•	100	0.06	2.37	3.92	11.35	23.68	18.52	42.20
	200	0.18	0.77	2.64	11.61	16.17	23.19	39.36
CCC	150	0.14	1.41	2.75	10.57	17.51	23.21	40.72
	100	0.07	2.15	3.39	10.07	21.20	21.21	42.41
	200	0.21	0.65	2.48	10.85	14.43	23.87	38.30
GA ₃	150	0.20	1.42	2.52	9.86	14.74	23.79	38.30
J	100	0.12	2.03	3.27	10.36	17.26	22.68	39.94
	5% :	0.009	0.19	0.07	0.5	0.73	0.76	0.76
	1%:	0.01	0.25	0.09	0.66	0.98	1.01	1.01

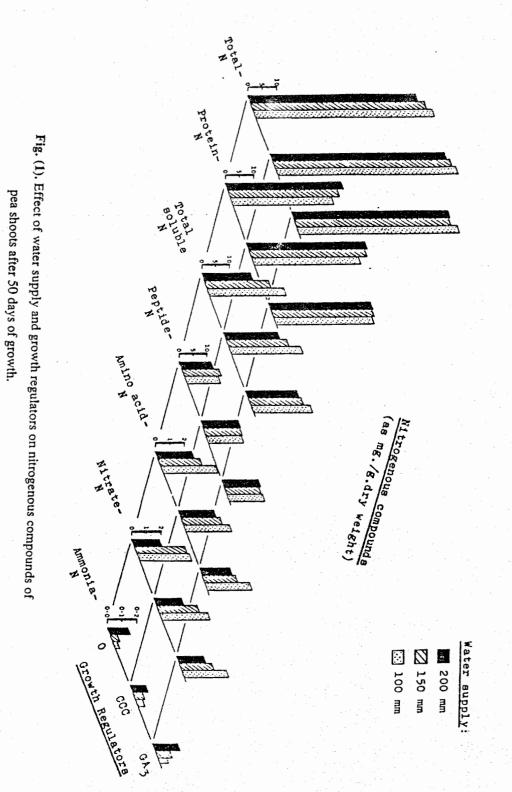
and arowth regulators on proline content of pea	
	supply a
	water
. 1	0 L
	ct
	Effe
	3
	Table

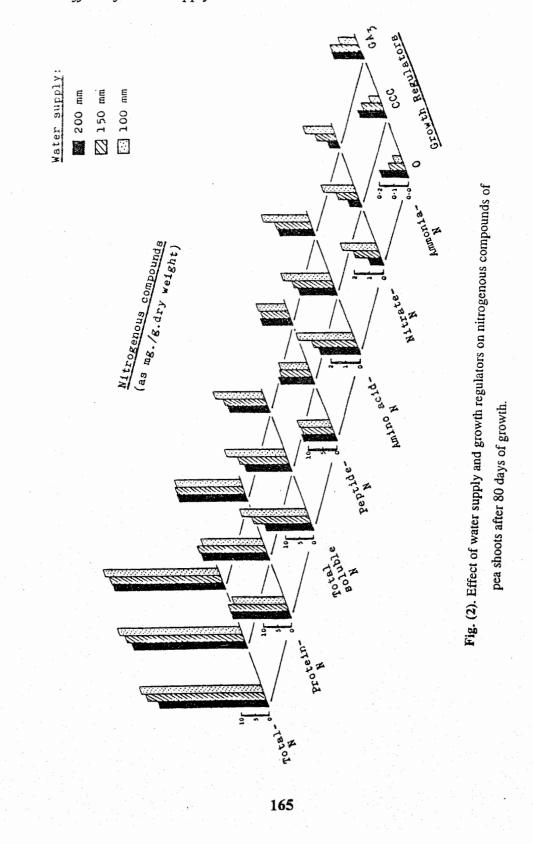
	·					
	Stage II. (80 days)	1.22	1.42 3.37	1.08 1.10 2.22	1.12 1.26 2.97	0.35 0.47
leaves (as μ moles / g. F. Wt.)	Stage I. (50 days)	1 28	14.37 24.01	1.08 2.25 10.23	1.25 4.32 18.19	0.35 0.47
	water supply	(mm)	200 150 100	200 150	200 150 100	5 % 1 %
leav	Growth	regulators	0	CCC	GA ₃	L. S. D.

Table 3 : Effect of water supply and growth regulators on nucleic acids content ofpea leaves (as μg ./ g. F. Wt.)

Stage I. (50 days) :

	Growth	water	DNA	RNA
	regulators	supply (mm)	DNA	NNA NNA
		200	55.2	127.1
	Ο.	150	59.6	96.4
		100	56.8	92.0
		200	63.3	153.9
	CCC	150	62.9	141.8
		100	61.6	115.6
		200	93.8	182.8
	GA3	150	92.4	161.6
	5	100	94.9	128.0
Si	tage II. (80 day)			
		200	72.3	135.3
	0	150	70.1	124.3
		100	69.5	117.0
	666	200	81.0	156.5
	CCC	150	85.5	146.3
		100	82.6	126.5
		200	95.4	184.0
	GA ₃	150	93.5	162.1
	-	100	95.8	130.9
	L. S. D.	5%	3.16	9.0
		1 %	4.22	12.31







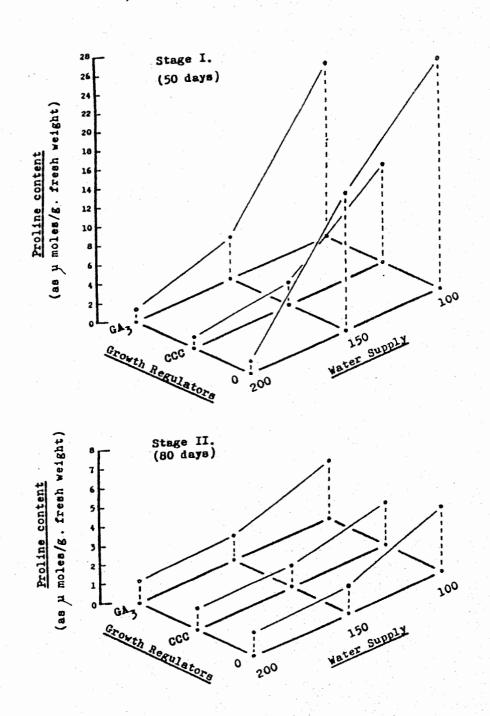
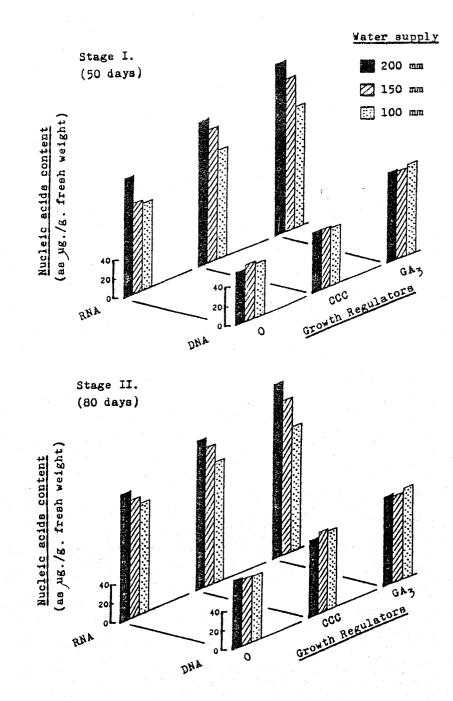
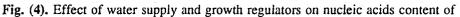


Fig. (3). Effect of water supply and growth regulators on proline content of pea leaves.





pea leaves.

تأثير الإمداد المائي ومنظمات النمو على الأيثر النيتروجيني في نبات البسلة

عبد الرحمن أمير عبد الرحمن*، حسن الطنطاوى**، إبراهيم زيد** *قسم النبات-كلية العلوم- جامعة القاهرة ** قسم النبات-كلية العلوم- جامعة المنوفية

يهدف البحث دراسة تأثير الجبريللين والسيكوسيل على الأيض النيتروجينى فى أحد المحاصيل الهامة وهو نبات البسلة تحت ظروف النقص فى الامداد المائى.

فقد زاد المحتوى الكلى للنيتروجين الذائب مع النقص فى الامداد المائى. أما فى النباتات المعاملة بمنظمات النمو فقد كان معدل الزيادة أقل منه فى النباتات الغير معاملة.

أدى النقص فى الامداد المائى الى اختزال نسبة البروتين بدرجة كبيرة الا أن المعاملة بمنظمات النمو أدت الى زيادة المحتوى البروتينى فى مرحلة النضج.

مع النقص فى الامداد المائى زادت نسبة البرولين فى النباتات المعاملة والغير معاملة بمنظمات النمو. إلا إنه بإستعمال منظمات النمو وخاصه السيكوسيل فقد إنخفض المحتوى البرولينى عند مستويات المياه المختلفة .