ELASTIC CONSTANTS AND ELECTRICAL PROPERTIES OF THE SEMICONDUCTING MnO₂-P₂O₅ GLASSES

A.A. HIGAZY

Physics Department, Faculty of Science, Menoufia University.

ABSTRACT

The elastic moduli and DC-electrical conductivity are studied as a function of composition for the entire vitreous range of the system MnO_2 - P_2O_5 that can be prepared by melting MnO_2 and P_2O_5 oxides in open crucibles. The ultrasonic wave velocities (longitudinal and shear), the elastic moduli, Poisson's ratio and the DC-electrical conductivity are found to be sensitive to the glass composition. It is found from these data that the present semiconducting glass system can be divided into three compositional regions. The results are interpreted in terms of changes in the interatomic force constant and the cross-link densities of network bonds.

INTRODUCTION

The dependence of elastic moduli on glass compositions of a number of phosphate glasses has been studied ¹⁻⁸. The results showed dis-continuities in elastic constants with composition. This behaviour is qualitatively interpreted in terms of metal ion coordination numbers, stretching force constants and cross link densities of network bonds.

l

It has been reported⁹⁻¹⁵ that the electrical conduction in these glasses takes place as a result of electrons jumping from metal ions with a low valency state to others with a higher valency. However this conduction process is difficult to interpret quantitatively since it is affected by many factors, such as the type and concentration of the metal ions, its proportions in the two valency states, the preparation conditions and the existence of microstructures within the glass matrix.

The present work forms part of a programme to explore what information can be obtained about atomic and molecular configurations in glass, from studies of the compositional dependence of the elastic constants of $MnO_2-P_2O_5$ glass system. Furthermore the compositional dependence of DC-electrical conductivity for the same glass series is also highlighted.

EXPERIMENTAL TECHNIQUE

Glass Preparation

Manganese-phosphate glasses were prepared from laboratory reagent grades of Analar manganese oxide (MnO₂) and Analar phosphorus pentoxide (P₂O₅), using alumina crucibles heated in an electric furnace, open to the atmosphere. The weighed quantities of these chemicals in appropriate proportions were thoroughly mixed and placed in an electric furnace, held at 350°C for one hour. This allows the P₂O₅ to decompose and react with MnO₂ before melting would ordinary occur. After this heat treatment the mixture was transferred to the second furnace which was already held at a temperature range from 850° C to 980° C for 40 minutes (the highest temperature being applicable to the mixes richest in MnO₂). The glass melts were stirred

occasionally with an alumina rod to ensure homogeneous melts. Each melt was cast into two mild-steel molds to form glass rods 2 cm long by 1.5 cm diameter. After casting each glass was immediately transferred to an annealing furnace held at 300°C for one hour. After this time, the furnace was switched off and the glass were allowed to cool to room temperature gradually. This procedure was employed to prepare glasses with a glass formation range from 5 to 60 mole % MnO₂ (starting compositions).

Specimens used for ultrasonic and electrical conductivity measurements were in the form of cylindrical rods of 1.5 cm diameter and 0.5 cm thickness with parallel faces.

The densities of the glasses were measured by the Archimedes method using toluene as the immersion liquid and for comparison of the different glasses only they are accurate to ± 0.001 g cm⁻³.

Ultrasonic Measurements

The ultrasonic compressional and shear wave velocities were made by the pulse echo technique, using commercial transducers at a frequency of 4 MHz, actuated by an ultrasonic flaw detector (ultrasonoscope ML 32). Details of the techniques are presented elsewhere⁵.

The elastic constants of the studied glasses were calculated at room temperature using the measured densities, ρ , and the velocities of longitudinal, V_t , and shear, V_s , waves using the following expressions:

Iongitudinal modulus: $L = \rho V_s^2$ shear modulus $G = \rho V_s^2$ bulk modulusK = L - (4/3) GPoisson's ratio $\sigma = (V_r^2 - 2V_s^2) / 2(V_\ell^2 - V_s^2)$ Young's modulus $E = (1 - \sigma) 2 G$

The total maximum error in the measurements of elastic moduli due to changes in specimen thickness (0.02%), velocity (0.05%) and density (0.001%) is therefore about 0.08%.

DC-Electrical Conductivity Measurements

For the measurements of DC-electrical conductivity at room temperature, electrodes were formed by brush painting silver paste. In the present measurements, the current was measured by means of a Keithley electrometer model 616, with a smoothing adjustable power supply (0-1 KV). The fixed voltage of 300 volts was applied.

The DC-electrical conductivity, of each glass sample was calculated by using the expression:

$\sigma = L / RA$

4

where L is the thickness of the sample, A is the area of the electrode and R is the resistance.

RESULTS AND DISCUSSION

The data of table (1) has shown that there are a change in behaviour of the compositional dependence of all the properties examined in this work around 15 and 35 mole % MnO₂ content.

The plots of density and molar volume versus MnO_2 content are given in Fig. 1. The effect of manganese on the glass in region (0 — 15 mole % MnO_2 oxides) was to rupture P=O bonds to form P-O-Mn cross-links. This leads to a compaction of the structure which cause a decrease in the glass molar volume (Fig. 1(b)) and an increase in the glass density (Fig. 1(a)).

Further increase in MnO_2 content the density decreases and molar values increases up to 35 mole % MnO_2 content (Fig. 1). This may be due to the increase of P-O-Mn concentration of larger volume.

As the MnO_2 oxide increases beyond 35 mole %, the density increases while molar volume decreases. This may be due to the increase of saturated O-Mn-bond concentrations.

The addition of MnO_2 to the vitreous P_2O_5 increases both the longitudinal and the shear wave velocities up to 15 mole % MnO_2 oxide (Fig. 2). Beyond 15 mole %, there is a decrease in the ultrasonic wave velocities with further addition of manganese oxide until 35 mole % MnO_2 oxide content. For $MnO_2 > 35$ mole % the velocities increase again. All the decrease elastic moduli, viz longitudinal, shear, bulk and Young's modulus show the same trend with composition as the acoustic wave velocities (see Fig. 3 (a) and (b)). This may confirm the given explanation of the bond concentration for density and molar volume.

The bond model construction representing the three compositional regions, according to this view, is given in Fig. (4).

Accordingly these results may be interpreted with the light of the $model^6$, i.e.

K = constant. F /(ℓ)ⁿ

where K is the Bulk modulus, F is the bond stretching force constant, ℓ is the diameter of the atomic rings and n is typically high = 4. This mean that the elastic moduli tend to increase with both cross-link density and the bond stretching force constants. So, the increased amount of cross-linking with increasing content of MnO₂ up to 15 mole % causes the average atomic ring size and Poisson's ratio (see Fig. 5(a)) to decrease and this leads to increase the elastic moduli of the glasses (see Fig. 3).

In the region 15-35 mole % MnO_2 two opposing processes are taking place simultaneously: An increase in cross-link density for the vitreous P_2O_5 from 1 to 2 and also increase the number of weaker Mn-O bonds compared with P-O bonds¹⁶. At the greater fraction of Mn-O₄ content, the effect of cross-linking is overridden by that of weaker Mn-O bonds and for this reason the elastic moduli decreased with increasing MnO₂ content in this region.

As the MnO_2 oxide increases beyond 35 mole $^{\circ}$ on increase in the elastic moduli is observed. The increase in elastic moduli may be attributed to the gradual transition of tetrahedral $Mn-O_4$ (cross-link density = 2) to octahedral $Mn-O_6$ (cross-link density = 4) (see Fig. 4(c)). However, Poisson's ratio data showed an increase with increasing MnO_2 content beyond 35 mole % in spite of the cross-link density

increament. This behaviour might indicate that the manganese ion in octahedral coordination is usually weak directionally; which produced a low ratio of F_b/F (where F_b and F are the bending and stretching force constants, respectively) followed by increasing in Poisson's ratio values (see Fig. 5(a)).

The composition dependence of Debey temperature confirm the detected three compositional regions (Fig. 5(b)).

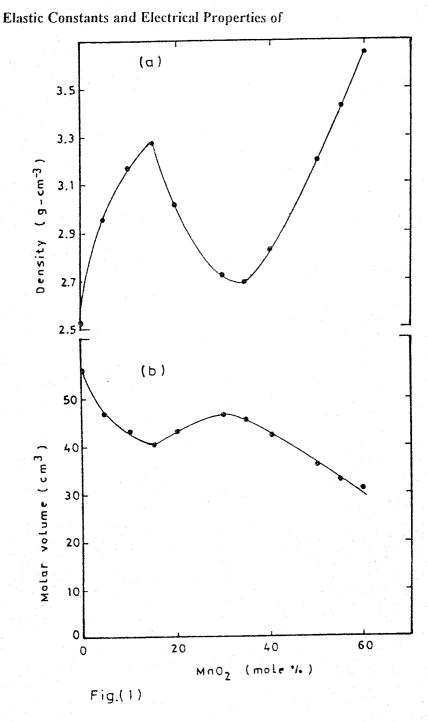
Figure 6 shows that the DC-electrical conductivity is a composition dependent, where it decreases with the increase in the MnO_2 content up to 15 mole %. This decrease in DC-conductivity may be attributed to the increase in the average cross-link density of glasses which leads to the scattering of the charge carriers. However, in the glass compositional region 15 — 35 mole % an increase in the DC-conductivity is observed (see Fig. 6). This may be due to the decrease of the scattering probably due the increase of molar values and the structure transfer from Fig. 4a to 4b.

As the MnO_2 increases beyond 35 mole % the variation of DCconductivity shows decreases with the increasing in the MnO_2 content. This may be due to the increase of the scattering factors on the structure transfered from the form of Fig. 4b to Fig. 4c i.e the O-Mn concentration increases.

	Mac	Daneity	Molar	Illtrasonic wave	ic wave	E	Elastic Moduli *(Kbar)	luli *(Kbar	~ ~	Poisson's	Debye
Ulass	mole%	(g cm ⁻³)	volume(cm ³)	velocity (m s ⁻¹)	(m s ⁻¹)	Long.	Shear	Bulk	Young's	ratio	Temp.(K)
Pure		2.520	56.3	4055	2190	414	121	253	313	0.294	307
M,	2	2.947	47.2	4406	2469	572	180	332	458	0.271	412
W.	10	3.165	43.1	5422	2805	930	249	598	656	0.317	486
M.,	15	3.271	40.9	5562	2992	1012	293	621	759	0.296	526
M.	20	3.012	43.5	5031	2734	762	225	462	581	0.291	470
Me	30	2.724	46.1	4344	2406	514	158	303	404	0.279	405
с	35	2.688	45.6	4281	2343	493	148	296	381	0.286	396
0	40	2.829	42.4	4641	2562	609	186	361	476	0.281	444
Mo	50	3.202	35.7	5797	3133	1076	314	657	812	0.294	576
Me	55	3.425	32.6	6094	3438	1272	405	732	1026	0.267	649
M	40 80	3 547	30.7	6609,	3578	1549	454	944	1174	0.293	691

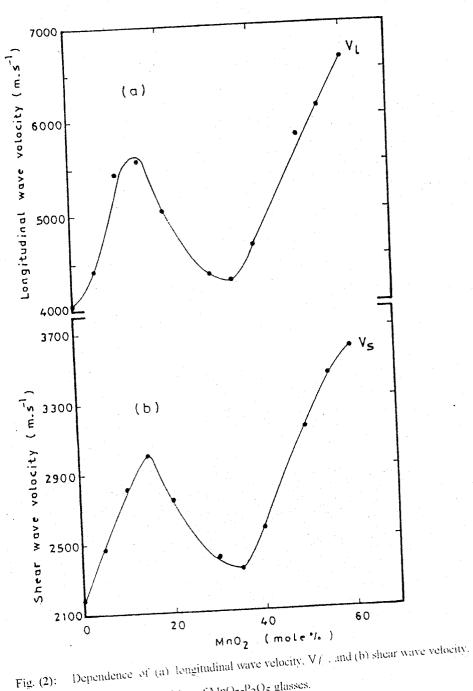
 \pm 1 Khar = 10⁸ N/m²

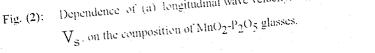
A.A. Higazy





A.A. Higazy





Elastic Constants and Electrical Properties of

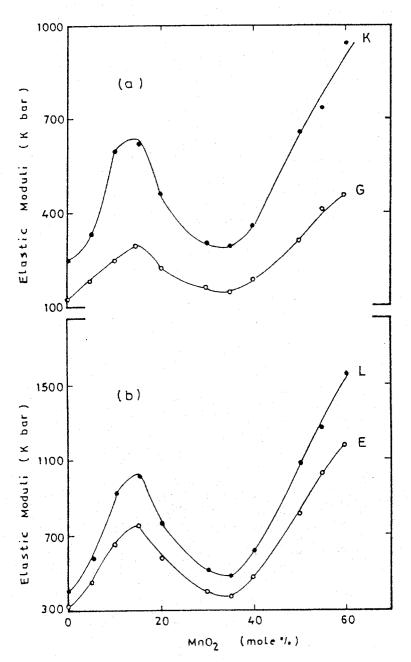
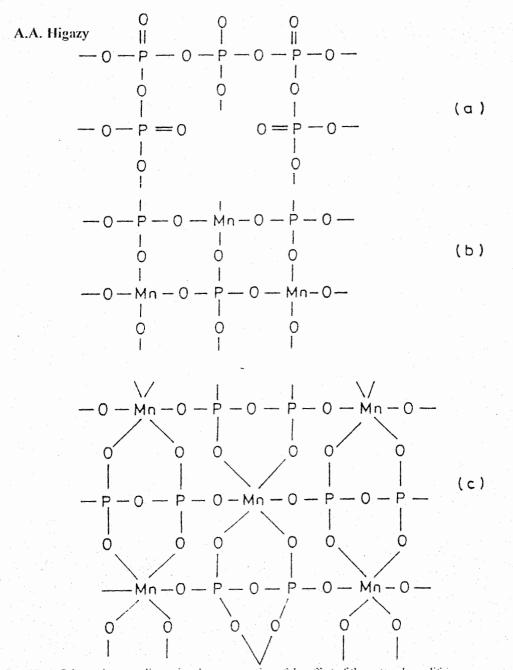
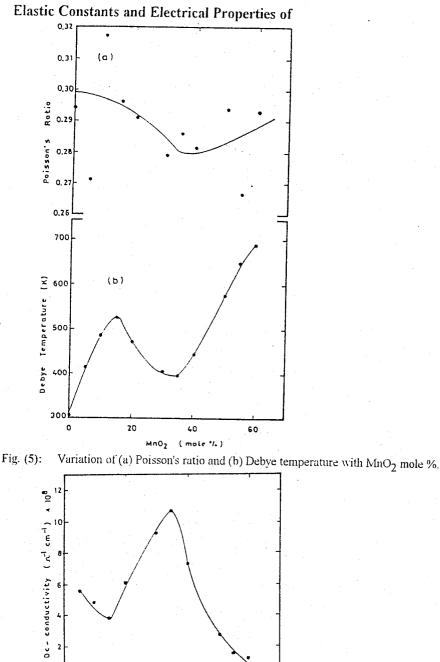


Fig. (3): Compositional dependence of (a) Bulk modulus, K, and shear modulus, G, and
(b) longitudinal modulus, L, and Young's modulus, E, in MnO₂-P₂O₅ glasses.

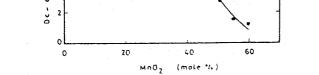


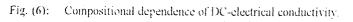


Schematic two-dimensional representation of the effect of the network modifying MnO_2 oxide on the P_2O_5 network: (a) the P_2O_5 network structure. (b) the structure at 35 mole % MnO_2 oxide and (c) the structure of manganese phosphate glasses when MnO_2 mole ${}^{o}o > 35$.









REFERENCES

- 1) J.M. Farley and C.A. Saunders, Phys. Status Solidi A 28, 199 (1975).
- 2) M.B. Field, J. Appl. Phys., 40, 2628 (1969).
- 3) B. Bridge and G.R. Moridi, Institute of Acoustic, Spring Conference and Exhibition, p. 6 (1977).
- 4) N.D. Patel and B. Bridge, Phys. Chem. Glasses, 24 (5), 130 (1983).
- 5) A.A. Higazy and B. Bridge, J. Non-Cryst. Solids, 72, 81 (1985).
- 6) B. Bridge and A.A. Higazy, Phys. Chem. Glasses, 27, 1 (1986).
- 7) A.A. Higazy, B. Bridge, A.M. Hussein and M.A. Ewaida, J. Acoustic Soc. Am., 86 (4), 1453 (1989).
- M.A. Ewaida, A.A. Higazy, A.A. Ammar, A.H. Khafagy, B. Bridge and A.A. El-Adawy, International Conf. on Condensed Matter Physics and Applications, Bahrain, p. 150 (1992).
- 9) K.W. Hansen, J. Electrochem. Soc., 112, 994 (1965).
- 10) C.F. Drake, I.F. Scanlan and A. Engel. Phys. Status Solidi, 32, 193 (1969).
- 11) J.G. Vaughan, C.H. Perry and D.L. Kinser, Phys. Chem. Glasses, 18, 87 (1977).
- 12) C.A. Hogarth and M.J. Basha, J. Phys. D. Appl. Phys., 16, 869 (1983).
- 13) P. Grav and L.C. Klein, J. Non-Cryst. Solids, 68, 75 (1984).
- 14) A.A. Higazy, M.A. Ewaida, A.M. Hussein and R.M. El-Bahnasawy, Indian J. Phys., 63 A(2), 124 (1989).
- 15) A. Abdel-Kader, A.A. Higazy, M.M. Elkholy and R.M. El-Bahnasawy, J. Materials Science, 26 (16), 4298 (1991).
- 16) W.B. Pearson "Crystal Chemistry and Physics of Metals and Alloys" Wiley (1972).

ثوابت المرونة والخواص الكهربية لزجاج فوسفات المنجنيز شبه الموصل

انور عبد الرحمن حجازى

قسم الفيزياء - كلية العلوم - جامعة المنوفية

الملخص العربي

15

فى هذه الدراسة قد تم قياس سرعة الموجات الفوق صوتية الطولية والمستعرضة لعينات من زجاج فوسفات المنجنيز بتركيزات مختلفة (١٠ ٪ إلى ٢٠ ٪ مول) وأنه ياستخدام قيم هذه السرعات والكثافة لهذه العينات أمكن حساب معاملات المرونة الأربعة (الطولى – الحجمى – القصى ومعامل ينج) وكذلك تم حساب نسبة بواسون ودرجة حرارة ديساى . وقد أوضحت النتائج أن هذه القياسات تتغير تغيرا ملحوظا مع تغير نسبة المنجنيز فى الزجاج وهذا نتيجة لتغيير فى التركيب البنائي للعينات – وأيضا فى هذه الدراسة تم قياس التوصيل الكهربي لنفس العينات وتبين أيضا أن القياسات الكهربية تعتمد على تركيز المنجنيز فى الزجاج . وقد أمكن تقسيم مدى التركيزات إلى ثلاث مناطق تبعا للإرتباطت المختلفة لأيون المنجنيز .